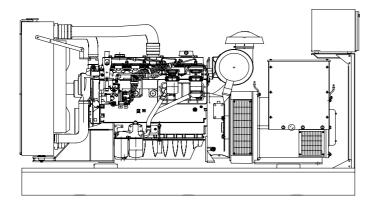
# **CUKUROVA** GENERATOR SYSTEMS

1500 Rpm, 50Hz, 400V

# Perkins 1006TAG2 diesel engine

# Newage/Stamford UCI274F alternator









# **Standard Generator Features**

- AMF, Automatic mains failure unit
- Heavy duty type, 6 cylinder, water cooled engine
- ⋄ 50°C tropical type radiator
- Starter motor
- ♦ Lead acid battery
- Charging alternator
- > Battery charge redressor
- Heavy duty, brushless type alternator
- ♦ Base frame with anti-vibration units
- Industrial type silencers
- Flexible exhaust compensator
- ♦ Block water heater unit
- Control panel with digital-automatic main control module
- Fan, fan drive, charging alternator drive and all rotating parts covered
- Radiator matrix covered by metal mesh against the mechanical damages
- Fabricated and welded steel base frame
- Anti-vibration mountings
- Engine and alternator manufacturer test reports
- Factory load, performance and function tests

# **Optional Features**

- Automatic load transfer panel
- Automatic syncronization and power sharing systems
- ♦ Soundproof canopy
- Container type enclosers
- ♦ Road trailer
- ♦ Job-site trailer
- Protection circuit breaker
- ♦ Air start
- ♦ Remote type radiator
- ♦ Base fuel tank
- External type fuel tank
- ♦ Automatic fuel transfer system
- Residential silencer

Model	Standby		Prime		
	kVA	kW	kVA	kW	
CJ165	PN	165	132	149	119

# **APPLICATION DATA**

## Perkins 1006TAG2 Engine

#### Standard Features

#### **Economic Power**

- Single side servicing for reduced service time and cost.
- Unique Fastarm combustion system enables high power output plus low fuel consumption.
- Electronic governor gives close control

### Clean, Efficient Power

◆Operator and environmentally friendly with low noise, rapid startibility and low emissions that satisfy **TA Luft** requirements.

#### **Durable Power**

- ◆Maximum cooling efficiency is provided by gear driven water pump and independent fan drive.
- Leak free operation is ensured by Viton crankshaft seals and sophisticated controlled swell joints, giving protection in the thoughest conditions.
- Inserted valve seats, oil spray cooled pistons and compact plate cooler give enhanced engine life.

#### Relaible power

•Wherever a Perkins' Electropak engine is put into service, it will never be far from the support provided by a global network of 4000 distributors and dealers, all backed by a part distribution centre giving 24 hours service, 365 days a year.

Model	Standby kW		Prime kW	
Model	Gross	Net	Gross	Net
1006TAG2	150.5	143	136.8	129.3

# Lubricating System

Type Pressurized
Capacity, Liters 19
Lub oil pressure (min), kPa 300-340

- ◆Flat bottomed aluminium fan◆Spin-on ful flow oil filters
- ♦Oil cooler

### Fuel System

Fuel atomiser Bosch/RSU/4 hole (0.35 mm diameter)

Fuel injection Pump Rotary/Stanadyne DB4

Delivery/hour at 1500rev/min, Liters 122.4

Governor type Electronic, Perkins LCS2

- \*Electronic governor speed control to ISO5514 classA0, ISO3046-4M3
- ♦Rotary type fuel injection pump
- ♦Twin spin-on full flow oil filters
- ◆Cold start aid

# **Technical Specifications**

Manufacturer PERKINS
Model 1006TAG2

Type 4 cycle, water-cooled, diesel engine

6

Number of cylinders

Cylinder arrangement Vertical In-line

Displacement, Liters 5.99

Bore X Stroke, mm 100 X 127

Compression Ratio 17.0:1

Combustion System Direct injection

Aspiration Turbocharged, air to air charge cooled Rotation Clockwise viewed from the front

Gross engine power, kWb 150.5
Fan Power, kWm 7.5
BMEP gross, bar 19.64
Combustion air flow, m³ / min 10,7
Exhaust gas temp.(after turbo), °C 595
Exhaust gas flow (after turbo),m³ / min Mar.10
Mean piston speed, m / s 6.35

# **Electrical System**

Alternator 12 Volt, 55 Amp
Starter motor (DC) 12 Volt

Oil pressure switch and coolant temperature switch

\$12 volt shut off solenoid energised to run

# **Fuel Consumption**

grams per kWh %110 Load 206 g/kWh

%100 Load 206 g/kWh %75 Load 210 g/kWh %50 Load 215 g/kWh

# Cooling System

Type Tropical, heavy duty type

Ambient temperature, °C 50 Engine+Radiator coolant cap., Liters 37.22 Pressure cap setting, kPa 68.9

- ◆Thermostat controlled cooling system with gear driven water pump.
- ♦Fan drive and 25" pusher fan
- Radiator and piping with fan guards incorporating air-to-air charge cooler.

### Newage/Stamford UCI274E Alternator

#### Standard Features

### Winding&Electrical Performance

All generator stators are wound to 2/3 pitch. This eliminates triplen (3rd, 9th, 15th...) harmonics on the voltage waveform and is found to be the optimum design for trouble-free supply of non-linear loads. The 2/3 pitch design avoids excessive neutral currents sometimes seen with higher winding pitches, when in parallel with the mains. A fully connected damper winding reduces oscillations during paralelling. This winding, with the 2/3 pitch and carefully selected pole and tooth designs, ensures very low waveform distortion.

#### SX460 AVR

With this self excited control system the main stator supplies power via the Automatic Voltage Regulator (AVR) to the exciter stator. The high efficiency semiconductors of the AVR ensure positive build-up from initial low levels of residual voltage.

This exciter rotor output is fed to the main rotor through a three phase full wave bridge rectifier. This rectifier is protected by a surge suppressor against surges caused, for example, by short circuit.

#### Terminals&Terminal Box

Standard generators are 3-phase reconnectable with 12 ends brought out to the terminals, Which are mounted on a cover at the non-drive end of the generator. A sheet steel terminal box contains the AVR and provides ample space for the customers wiring and gland arrangements. It has removable panels for easy access.

#### Shaft&Keys

All generator rotors are dynamically balanced to better than BS6861:Part 1 Grade 2.5 for minimum vibration in operation. Two bearing generators are balanced with a half key.

#### Insulation / Impregnation

The insulation system is class 'H'

All wound components are impregnated with materials and processes designed specifically to provide the high build required for static windings and the high mechanical strength required for rotating components.

#### Standards

Newage Stamford industrial generators meet the requirements of **BS EN 60034** and the relevent section of other international standards such as **BS5000,VDE0530, NEMA MG1-32, IEC34, CSA C22.2-100, AS1359** Other standards and certifications can be considered on request

# Quaility Assurance

Generators are manufactured using production procedures having a quality assurance level to BS EN ISO 9001.

Model	Standby		Prime	
Model	kVA	kW	kVA	kW
UCI274E	175	140	160	128

# **Technical Specifications**

Standby power at rated voltage, kVA

Manufacturer NEWAGE / STAMFORD

Model UCI274F

Type 4-Poles, Rotating Field, Brushless

150

%91.4 Efficiency, % 8.0 Power factor Phase 3 Frequency, Hz 50 Speed, Rpm 1500 Voltage, V 380/415 Excitation Self excited Stator windings 2/3 Pitch factor

Regulation AVR, Automatic Voltage Regulator

Voltage Regulator SX460
Voltage Regulation, % ± 1.5

R.F.I Suppression BS EN 61000-6-2 & BS EN 61000-6-4

VDE0875G, VDE 0875N

Waveform distortion No Load <1.5% Non distorting balanced

linear load<5.0%

Rotor Dynamic balanced

 Overspeed, Rpm
 2250

 Short circuit current
 < 300%</td>

 TIF
 Less than 50

Insultion class H

Construction Single bearing, direct coupled

Coupling Flexible

Stator winding Double layer concentric

Connection WYE
Protection class IP23
Cooling air volume,m³ / sec 0.514

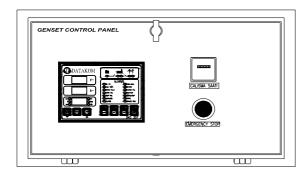
# **Optional Equipment**

- Optional Permanent Magnet Generator (PMG) provides an isolated power supply to the excitation control system
- ◆Anti Condensation Heaters
- ♦Air Filters
- ♦Temperature Indication RTD's
- Winding Protection Thermistors
- ◆Quadrature Droop kit for Parallel Operation
- ♦SX440 AVR with 1% Regulation and 2 Phase Sensing
- SX421 AVR with 3 Phase Sensing and improved Regulation 0.5%
   MX341 (PMG) 1% Regulation with 2 Phase Sensing
- ◆MX321 (PMG) with 3 Phase Sensing and improved Regulation 0.5%

control panel CJ165PN

### **Control Panel**

# Standard Equipments



- Datakom DKG307 digital automatic control module
- ◆Hourmeter
- ◆Emergency stop button

#### Features

Automatic mains failure with genset control and protection

Remote Start operation capability

Analogue temperature and oil pressure inputs

Genset KW and Power Factor measurement

Engine hours run counter

Periodic maintenance request display

165 programmable parameters

Battery backed-up real time clock

Weekly operation schedule programs

Daily, weekly, monthly exerciser

Event logging with time stamp

Statistical counters

Serial RS-232 data output for telemetry on PC

Free MS-Windows remote monitoring SW

Configurable analogue inputs: 2

Configurable digital inputs: 7

Configurable relay outputs: 2
Output expansion capability

Small dimensions (155x115x48mm)

# **Datakom DKG307 Control Module**

# Description

◆The DKG-307 is a comprehensive AMF unit for a single generating set operating in standby mode.

◆In AUTOMATIC position, DKG-307 monitors mains phase voltages and controls the automatic starting, stopping and load transfer of the generating set in case of a mains failure and once the generator is running, it monitors internal protections and external fault inputs. If a fault condition occurs, the unit shuts down the engine automatically and indicates the failure source with the corresponding red led lamp.

⋄The DKG-307 provides a comprehensive set of digitally adjustable timers, threshold levels, input and output configurations and operating sequences. The unauthorized access to program parameters is prevented by the program lock input.All programs may be modified via front panel pushbuttons, and do not require an external unit.

◆The fault conditions are considered in 2 categories as Warnings and Alarms. Measured values have separate programmable limits for warning and alarm conditions.

♦ The service request indicator lamp turns on at the expiration of either engine hours or time limits.

olt is possible to monitor the operation of the system locally or remotely with the WINDOWS based PC utility program.

The unit is designed for front panel mounting. It is fitted into the cut-out with the steel spring removed. Connections are made with 2 part plug and socket connectors.

# **Pushbutton Controls**

STOP / START AUTO, TEST, MANUAL LCD PAGE

### Input Functions display on LCD

Generator Volts Volts L1-N, L2-N, L3-N
Generator Volts Volts L1-L2, L2-L3, L3-L1

Generator Amps L1, L2, L3

Generator Frequency Hz

 Mains Volts
 Volts L1-N, L2-N, L3-N

 Mains Volts
 Volts L1-L2, L2-L3, L3-L1

Mains Frequency Hz
Engine Speed RPM
Plant Battery Volts Volts
Engine Hours Run Hour

#### **Optional Input Functions**

Engine Oil pressure kPa
Fuel level %
Engine Temperature °C

# Alarm Channels

Under/over generator voltage

Over-curren

Under/over generator frequency

Under/over speed

Charge fail

Emergency stop

Low oil pressure

High engine temperature

Fail to start

Low/high DC battery voltage

Reverse power

Generator phase rotation error


Generator short-circuit protection

Loss of speed sensing signal

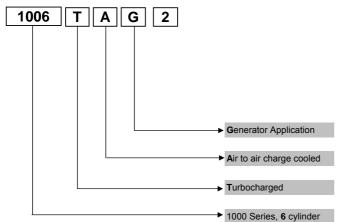
Mains out of limits

### **Model Codes and General Information**

Cukurova Diesel Generator



### Perkins 1000 Series Diesel Engine



# Information

Power Ratings

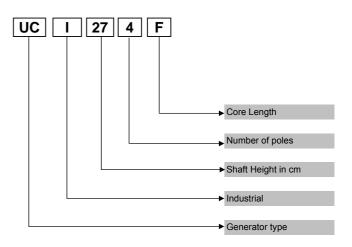
Standby power rating is for the supply of emergency power at variable load for the duration of the non-avalaibality of the mains power supply.No overload capacity is available at this rating.A standby rated engine should be sized for an avarage load factor of 80% based on published standby rating for 500 operating hours per year.Standby ratings should never be applied except in true emergency power failure conditions.

**Prime power rating** is available for unlimited hours per year with a variable load of which the average engine load factor is 80% of the published power rating, incorporation of a 10% overload for 1 hour in every 12 hours of operation which permitted

**Continuous power rating** is available for continuous full load operation. No overload is permitted.

Acc. to ISO 3046/1, BS 5514, DIN6271

# Newage / Stamford Alternator



## Electric Formulas

Values	Formula		
kWe	kWm X E		
kWe	(U x I x 1.73 x pf) / 1000	kVA x pf	
kVA	(U x I x 1.73) / 1000	kWe / pf	
I (Amp)	(kWe x 1000) / (U x 1.73 x pf)	(kVA x 1000) / (U x 1.73)	
Frequency	( Rpm x N°Pole) / (2 x 60)		
Rpm	(2 x 60 x Frequency) / N°Pole		

 kWm: Mechanical Power
 I : Current (A)

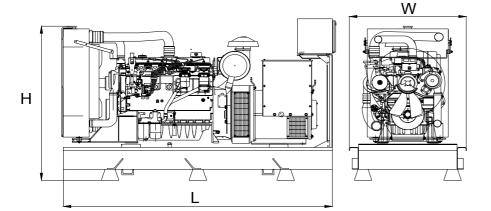
 kWe: Electrical Power
 U : Voltage (V)

 pf : Power factor
 kVA : Power

E : Alternator efficiency Rpm: Revolutions per minute

# **General Dimensions**

### Standard Generator



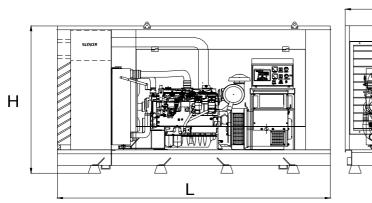
Length, L 2,3 m

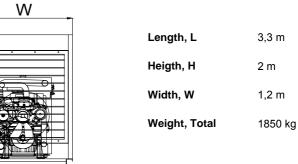
Heigth, H 1,5 m

Width, W 1 m

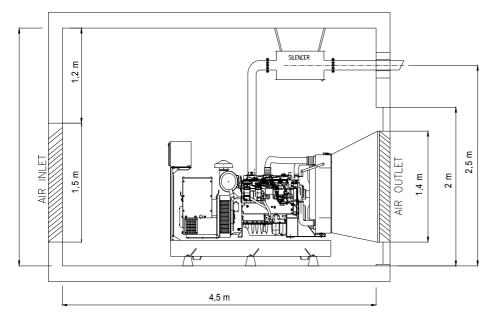
Weight, Total 1350 kg

Generator with Soundproof Canopy





# **Generator Room Layout**



Adove drawings armensions and weights are only for guidence, For installation design of your specific application, necessary certained drawings, at site consultancy service as well as maintenance and installations manuals will be provided by Cukurova without any charge without notice.

Specifications may change without notice.



# CUKUROVA JENERATOR SANAYII TICARET A.S.

Izmir Factory
Aegean Free Zone
Boss Sokak
No:11, Gaziemir
Izmir Turkey

No:11 Gaziemir Izmir, Turkey Tel:+90 232 252 20 26 Fax:+90 232 252 20 27 Istanbul Export Sales Office
Ebulula Mardin Caddesi
Maya Meridyen İş Merkezi
Kat:4 No: 14 Akatlar
Istanbul, Turkey
Tel: +90 212 352 70 90
Fax: +90 212 352 12 77

E-mail: info@cukurovapower.com