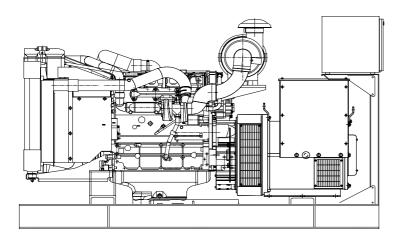


Volvo TAD532GE diesel engine

Leroy Somer LSA 44.2 S75 alternator









Standard Generator Features

- AMF, Automatic mains failure unit
- Heavy duty type, 4 cylinder, water cooled engine
- ⋄ 60°C tropical type radiator
- ♦ Starter motor
- Lead acid battery
- Charging alternator
- ♦ Battery charge redressor
- Heavy duty, brushless type alternator
- ♦ Base frame with anti-vibration units
- Industrial type silencers
- ♦ Flexible exhaust compensator
- > Block water heater unit
- ♦ Control panel with digital-automatic main control module
- Fan, fan drive, charging alternator drive and all rotating parts covered
- Radiator matrix covered by metal mesh against the mechanical damages
- Fabricated and welded steel base frame
- Anti-vibration mountings
- Engine and alternator manufacturer test reports
- Factory load, performance and function tests

Optional Features

- Automatic load transfer panel
- Automatic syncronization and power sharing systems
- Soundproof canopy
- Container type enclosers
- Road trailer
- ♦ Job-site trailer
- Protection circuit breaker
- ♦ Air start
- ♦ Remote type radiator
- ♦ Base fuel tank
- External type fuel tank
- Automatic fuel transfer system
- Residential silencer

Model	Standby		Prime	
	kVA	kW	kVA	kW
CJ150VL	142	114	128	102

Volvo TAD532GE Engine

Standard Features

The TAD532GE is a powerful, reliable and economical Generating Set diesel

Durability & low noise levels

Designed for easiest, fastest and most economical installation. Well-balanced to produce smooth and vibration-free operation with low noise level.

Low exhaust emission levels

The state of the art, high-tech injection and charging system with low internal losses contributes to excellent combustion and low fuel consumption.

The TAD532GE is certified for EU Stage2 exhaust emission regulations.

Easy service & maintenance

Easily accessible service and maintenance points contribute to the ease of service of the engine.

Model	Standby kW		Prime kW	
Model	Gross	Net	Gross	Net
TAD532GE	129	125	116	112

Cooling System

Type Tropical, heavy duty type

Ambient temperature, °C 60
Engine+Radiator coolant cap., Liters 20,2
Jacket coolant flow, Liters / sec 1,63

- ◆Efficient cooling system thermostatically controlled
- ◆Belt driven coolant pump
- ♦Fan guard
- ◆Belt guard

Technical Description

- Optimized cast iron cylinder block with optimum distribution of forces
- ♦Piston cooling for low piston temperature and reduced ring temperature
- Drop forged connection rods
- ♦ Crankshaft hardened bearing surfaces and fillets for moderate load on main
- oand bigend bearings
- ♦Keystone top compression rings for long service life
- Replaceble valve guides and valve seats
- ♦Three PTO positions at flywheel end
- ◆Lift eyelets

Fuel System

Fuel injection pump Bosh single injection pump

Total Fuel flow, Liter/h 360

Governor type Heinzmann EDC4

- Six hole fuel injection nozzles
- ◆ Direct injection unit pumps
- ♦ Washable fuel prefilter with water seperator
- Rotary low pressure fuel pump
- ♦Fine fuel filter of disposible type

Features

- ♦Governor with can-bus communication
- ◆Compact design
- ♦High power to weight ratio
- ◆Emissions compliant
- ♦Noise optimized engine design

Fuel Consumption

grams per kWh %100 Load 216 g/kWh

%75 Load 209 g/kWh %50 Load 210 g/kWh %25 Load 228 g/kWh

Technical Specifications

Manufacturer VOLVO
Model TAD532GE

Type 4 cycle, water-cooled, diesel engine

 Number of cylinders
 4

 Cylinder arrangement
 In-line

 Displacement, Liters
 4.76

 Bore X Stroke, mm
 108 X 130

 Compression Ratio
 17.5:1

 Combustion System
 Direct injection

Aspiration Turbocharged, air-to-air intercooled
Rotation Anti-clockwise viewed towards flywheel

Gross engine power, kWb 129
Fan Power, kWm 4
BMEP gross, Mpa 1,5
Exhaust gas temp.(after turbo), °C 540
Exhaust gas flow (after turbo),m³/min 16,3

Lubricating System

Type Pressurized

Capacity, Liters 13
Lub oil pressure, bar 4

♦Oil dipstick

◆Full flow disposable spin-on oil filter, for extra high filtration ◆Rotary type lubricating oil pump driven by crankshaft

Electrical System

Alternator Bosh, 12 Volt, 55Amp

Starter motor (DC) Bosh / EV
Starter motor power 3.1 kW

Leroy Somer LSA 44.2 S75 Alternator

Standard Features

Top of the Range Electrical Performance

Class H insulation

Standard 12-wire re-connectable winding, 2/3 pitch

High efficiency and motor starting capacity

R 791 interference suppression conforming to standard EN 55011 group 1 $\,$

class B standard for Europen zone (CE marking)

Protection System Suited to the Environment

The LSA 44.2 is IP23

Reinforced Mechanical Structure Using Finite Element Modelling

Compact and rigid assembly to better withstand generator-set vibrations

Steel frame

Cast iron flanges and shields

Twin-bearing and single bearing versions designed to be suitable for engines

on the market

Half-key balancing

Greased for life bearings (regreasable bearings optional)

Accessible Terminal Box Proportioned for Optional Equipment

Easy access to the voltage regulator and to the connections

Possible clusion of accessories for paralelling, protection and measurement

8 way terminal block for reconnecting voltage reconnection

Compliant with International Standards

The LSA 44.2 alternator conforms to the main international standards and regulations:

IEC 60034, NEMA MG 1.22, ISO 8528, CSA, CSA/UL

It can be integrated into a **CE** marked generator set

The LSA 44.2 is designed, manufactured and marketed in an ISO 9001

environment

Model	Standby		Prime	
iviodei	kVA	kW	kVA	kW
LSA 44.2 S75	116	92	105	84

Technical Specifications

Manufacturer LEROY SOMER
Model LSA 44.2 S75

Type 4-Poles, Rotating Field, Brushless

 Standby power at rated voltage, kVA
 116

 Efficiency, %
 91

 Power factor
 0.8

 Phase
 3

 Frequency, Hz
 50

 Speed, Rpm
 1500

 Voltage, V
 400

 Excitation
 Shunt

Stator windings 2/3 Pitch factor

Regulation AVR, Automatic Voltage Regulator

Voltage Regulator R 230 Voltage Regulation, % ± 0.5

Total HarmonicTGH / THC at no load<1.5% - on load<2%

 Waveform: NEMA = TIF
 < 50</td>

 Waveform: I.E.C = THF,
 < 2%</td>

 Insultion class
 H

 Overspeed, Rpm
 2250

Construction Single bearing, direct coupled

Coupling Flexible
Amortisseur Windings Full
Connection WYE

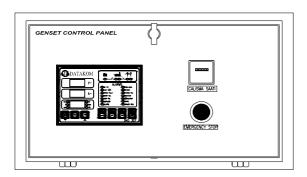
Rotor Dynamic balanced

 $\begin{array}{ll} \mbox{Protection class} & \mbox{IP23} \\ \mbox{Air flow, m}^{3} \, / \, \mbox{min} & \mbox{0,37} \end{array}$

- Filters on air inlet and air outlet (IP44)
- ♦ Windign protection for clean environmetrs with relative humidity greater than 95%
- Space heaters
- ♦Thermal protection for winding
- ◆Digital voltage regulator
- ♦PMG system

Control Panel

Standard Equipments



- ◆Datakom DKG307 digital automatic control module
- ◆Hourmeter
- Emergency stop button

Features

Automatic mains failure with genset control and protection

Remote Start operation capability

Analogue temperature and oil pressure inputs

Genset KW and Power Factor measurement

Engine hours run counter

Periodic maintenance request display

165 programmable parameters

Battery backed-up real time clock

Weekly operation schedule programs

Daily, weekly, monthly exerciser

Event logging with time stamp

Statistical counters

Serial RS-232 data output for telemetry on PC

Free MS-Windows remote monitoring SW

Configurable analogue inputs: 2

Configurable digital inputs: 7

Configurable relay outputs: 2
Output expansion capability

Small dimensions (155x115x48mm)

Datakom DKG307 Control Module

Description

◆The DKG-307 is a comprehensive AMF unit for a single generating set operating in standby mode.

◆In AUTOMATIC position, DKG-307 monitors mains phase voltages and controls the automatic starting, stopping and load transfer of the generating set in case of a mains failure and once the generator is running, it monitors internal protections and external fault inputs. If a fault condition occurs, the unit shuts down the engine automatically and indicates the failure source with the corresponding red led lamp.

◆The DKG-307 provides a comprehensive set of digitally adjustable timers, threshold levels, input and output configurations and operating sequences. The unauthorized access to program parameters is prevented by the program lock input.All programs may be modified via front panel pushbuttons, and do not require an external unit.

◆The fault conditions are considered in 2 categories as Warnings and Alarms. Measured values have separate programmable limits for warning and alarm conditions.

♦ The service request indicator lamp turns on at the expiration of either engine hours or time limits.

olt is possible to monitor the operation of the system locally or remotely with the WINDOWS based PC utility program.

The unit is designed for front panel mounting. It is fitted into the cut-out with the steel spring removed. Connections are made with 2 part plug and socket connectors.

Pushbutton Controls

STOP / START AUTO, TEST, MANUAL LCD PAGE

Input Functions display on LCD

Generator Volts Volts L1-N, L2-N, L3-N
Generator Volts Volts L1-L2, L2-L3, L3-L1

Generator Amps L1, L2, L3

Generator Frequency Hz

 Mains Volts
 Volts L1-N, L2-N, L3-N

 Mains Volts
 Volts L1-L2, L2-L3, L3-L1

Mains Frequency Hz
Engine Speed RPM
Plant Battery Volts
Engine Hours Run Hour

Optional Input Functions

Engine Oil pressure kPa
Fuel level %
Engine Temperature °C

Alarm Channels

Under/over generator voltage

Over-current

Under/over generator frequency

Under/over speed

Charge fail

Emergency stop

Low oil pressure

High engine temperature

Fail to start

Low/high DC battery voltage

Reverse power

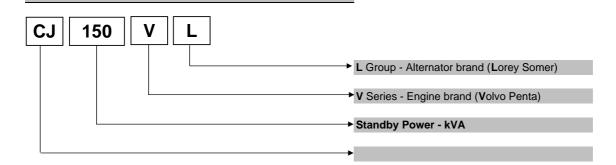
Generator phase rotation error

Generator short-circuit protection

Loss of speed sensing signal

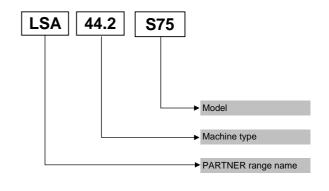
Mains out of limits

Model Codes and General Information



Volvo Penta Diesel Engine T A D 5 3 2 G E Emission Controlled Generator drive Version Generation Displacement (liter) Air to air intercooler Turbocharged

Leroy Somer Alternator



Information

Power Ratings

Standby power rating is for the supply of emergency power at variable load for the duration of the non-avalaibality of the mains power supply. No overload capacity is available at this rating. A standby rated engine should be sized for an avarage load factor of 80% based on published standby rating for 500 operating hours per year. Standby ratings should never be applied except in true emergency power failure conditions.

Prime power rating is available for unlimited hours per year with a variable load of which the average engine load factor is 80% of the published power rating, incorporation of a 10% overload for 1 hour in every 12 hours of operation which permitted

Continuous power rating is available for continuous full load operation.No overload is permitted.

Acc. to ISO 3046/1, BS 5514, DIN6271

Electric Formulas

Values	Formula		
kWe	kWm X E		
kWe	(U x I x 1.73 x pf) / 1000	kVA x pf	
kVA	(U x I x 1.73) / 1000	kWe / pf	
I (Amp)	(kWe x 1000) / (U x 1.73 x pf)	(kVA x 1000) / (U x 1.73)	
Frequency	(Rpm x N°Pole) / (2 x 60)		
Rpm	(2 x 60 x Frequency) / N°Pole		

 kWm: Mechanical Power
 I : Current (A)

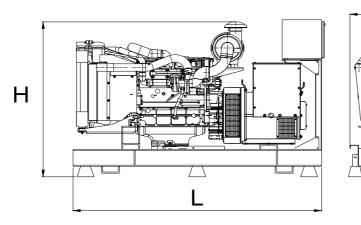
 kWe: Electrical Power
 U : Voltage (V)

 pf : Power factor
 kVA : Power

: Alternator efficiency Rpm: Revolutions per minute

General Dimensions

Standard Generator



 Length, L
 2,2 m

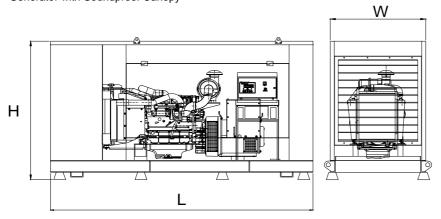
 Heigth, H
 1,5 m

 Width, W
 0,85 m

 Weight, Total
 1350 kg

W

Generator with Soundproof Canopy



Length, L3,3 mHeigth, H2 mWidth, W1,2 mWeight, Total1800 kg

Generator Room Layout

