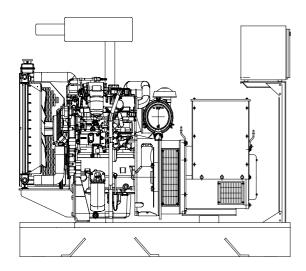


## Perkins 1103A-33TG1 diesel engine

## Mecc Alte ECO 32-1L/4 alternator









## **Standard Generator Features**

- AMF, Automatic mains failure unit
- Heavy duty type, 3 cylinder, water cooled engine
- ♦ 50°C tropical type radiator
- ♦ Starter motor
- Lead acid battery
- Charging alternator
- ♦ Battery charge redressor
- Heavy duty, brushless type alternator
- ♦ Base frame with anti-vibration units
- Industrial type silencers
- ♦ Flexible exhaust compensator
- > Block water heater unit
- ♦ Control panel with digital-automatic main control module
- Fan, fan drive, charging alternator drive and all rotating parts covered
- Radiator matrix covered by metal mesh against the mechanical damages
- ♦ Fabricated and welded steel base frame
- ♦ Anti-vibration mountings
- Engine and alternator manufacturer test reports
- Factory load, performance and function tests

## **Optional Features**

- Automatic load transfer panel
- Automatic syncronization and power sharing systems
- ♦ Soundproof canopy
- Container type enclosers
- Road trailer
- ♦ Job-site trailer
- Protection circuit breaker
- ♦ Air start
- Remote type radiator
- ♦ Base fuel tank
- External type fuel tank
- Automatic fuel transfer system
- Residential silencer

Model	Standby		Prime	
Wodei	kVA	kW	kVA	kW
CJ50PC	51	41	46	37

## Perkins 1103A-33TG1 Engine

## Standard Features

#### Compact, efficient power

- 1100 Series is the result of an intensive period of customer research that has guided the development of the range.
- The new 3.3 litre cylinder block ensures bore roundness is maintained under the pressures of operation. It also ensures combustion and mechanical noise is lowered.
- A new cylinder head has re-established Perkins mastery of air control.

#### **Quality by Design**

 Product design and Class A manufacturing improvements enhance product reliability while maintaining Perkins legendary reputation for durability.

## **Cost Effective Power**

- ◆Compact size and low noise.
- ♦Lower fuel consumption and oil use.
- ♦ 500 hour service intervals.

### **Product Support**

- Total worldwide service is provided through a network of 4,000 distributors and dealers
- TIPSS The Integrated Parts and Support System enables customers to specify and order parts electronically as well as service engines with on-line quides and service tools.

Model	Standby kW		Prime kW	
Model	Gross	Net	Gross	Net
1103A-33TG1	46.5	45.6	42	41

## Lubricating System

Type Pressurized
Capacity, Liters 8.3
Lub oil pressure (min), kPa 415-470

- ◆Wet sump with filler and dipstick◆Spin-on full-flow lub oil filter
- Fuel System

Type of injection system Direct injection
Fuel atomiser Multi-hole
Fuel injection Pump Rotary
Delivery/hour at 1500rev/min, Liters 120-150

Governor type Electronic, Woodward LCG2

- ◆Electronic governor speed control to ISO8528-G2
- ◆Rotary type pump
- ◆Ecoplus fuel filter

## **Technical Specifications**

Manufacturer PERKINS
Model 1103A-33TG1

Type 4 cycle, water-cooled, diesel engine

Number of cylinders 3

Cylinder arrangement Vertical in-line

Displacement, Liters 3.3

Bore X Stroke, mm 105 X 127

Compression Ratio 17.25:1

Combustion System Direct injection

Aspiration Turbocharged

Rotation Clockwise viewed from front

Gross engine power, kWb 46.5
Fan Power, kWm 0.9
BMEP gross, bar 11.28
Combustion air flow, m³ / min 3.1
Exhaust gas temp.(after turbo), °C 537
Exhaust gas flow (after turbo),m³ / min 7.7
Mean piston speed, m / s 6.35

## **Electrical System**

Alternator 12 Volt, 65 Amp
Starter motor (DC) 12 Volt
Starter motor power 3 kW

Oil pressure and coolant temperature switches

12 volt shut off solenoid energised to run

Glow plug cold start aid and heater/starter switch

## **Fuel Consumption**

liters per hour	%110 Load	12 L
	%100 Load	10.7 L
	%75 Load	8.2 L
	%50 Load	5.7 L
grams per kWh	%110 Load	221 g/kWh
	%100 Load	215 g/kWh
	%75 Load	218 g/kWh
	%50 Load	227 g/kWh

## Cooling System

Type Tropical, heavy duty type

Ambient temperature, °C 50 Engine+Radiator coolant cap., Liters 10.2 Pressure cap setting, kPa 107

 Thermostatically-controlled system with belt driven circulating pump and pusher fan

Mounted radiator piping and guards

#### Mecc Alte ECO 32-1L/4

## Standard Features

#### Range

The ECO generators are available with a 50/60 Hz frequency, either with 2 poles ranging from 8 to 114 KVA or with 4 poles ranging from 6.5 to 3,000 KVA, with a single or double support. In order to couple them with the prime mover it is possible to choose among a wide range of flanges and couplings.

#### Mechanical Structure

The robust mechanical structure permits easy access to the connections and components during routine and extraordinary maintenance check-ups. The materials used for the manufacture of the mechanical structure are the following: FeP12 steel for the frame, C45 steel for the shaft and cast iron for the end-brackets.

The standard degree of protection is IP21 or IP23; upon the customer's request, other higher degrees of protection, such as IP45, IP54, etc., are available.

#### **Insulation And Impregnation**

Insulation is of class H standard. Impregnation is made with tropicalized epoxy resins by dipping and dripping, whilst for the high voltage parts by vacuum, so that the insulation level is always very good. In the highpower models, the stator windings undergo a further insulation. Special treatments for particular environmental conditions are available on request.

### Regulation

The self-regulation is obtained through an electronic regulator.

The regulator is fed by an auxiliary winding which guarantees an almost constant supply under any possible operating condition of the generator.

The ECO series can be equipped with the new interchangeable U.V.R.6-F or S.R.7/2-G regulator, ensuring the same performance.

#### Voltage Accuracy

The voltage accuracy is  $\pm 1\%$  in static condition with any power factor and with speed variation between 5% and  $\pm 30\%$  with reference to the rated speed.

#### Voltage Regulation

The voltage can be regulated by the "VOLT" potentiometer of the electronic regulator. By connecting a 100K potentiometer in the proper terminals it is also possible to obtain a remote voltage regulation in a range of 5% of the rated voltage.

#### Standards

The entire series is manufactured according to and complies with the most common specifications such as CEI 2-3, IEC 34-1, EN 60034-1, VDE 0530, BS 4999-5000, CAN/CSA–C22.2 N°14-95 – N°100-95; special versions are available on request to meet specific specifications and regulations.

Model	Standby		Prime	
Model	kVA	kW	kVA	kW
ECO 32-1L/4	56	45	50	40

## **Technical Specifications**

Manufacturer Mecc Alte
Model ECO 32-1L/4

Type 4-Poles, Rotating Field, Brushless

Standby power at rated voltage, kVA 88,8 Efficiency, % Power factor 0.8 Phase 3 Frequency, Hz 50 Speed, Rpm 1500 Voltage, V 380/415 Excitation Self excited Stator winding 12 ends

Regulation Simplified Regulator, seventh generation

Voltage Regulator SR7/2
Voltage Regulation, % ± 1,5

R.F.I Suppression EN50081-1, EN50082-1, VDE0875K

For others standards apply to factory

Waveform Distors.at f. load LL/LN % 3,8 / 3,6 Waveform Distors.at no load LL/LN % 3,3 / 3,2

Rotor with damping cage

Overspeed, Rpm 2250 >300% Short circuit current FHT < 2% TIF Telephone Interference Insultion class Н Stator Winding Resistance (20°C),  $\Omega$ 0,061 Rotor Winding Resistance (20°C), Ω 2.473 DE bearing 6312-2RS NDE bearing 6309-2RS

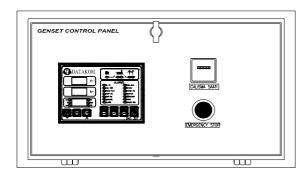
Protection class IP 21 (other protection on request)

## **Optional Equipment**

- ◆Anti Condensation Heaters
- ◆Air Filters
- ◆Temperature Indication RTD's
- **Winding Protection Thermistors**
- ♦SR7/2 AVR Simplified Regulator, seventh generation

## **Control Panel**

## Standard Equipments



- ◆Datakom DKG307 digital automatic control module
- Hourmeter
- ◆Emergency stop button

### Features

Automatic mains failure with genset control and protection

Remote Start operation capability

Analogue temperature and oil pressure inputs

Genset KW and Power Factor measurement

Engine hours run counter

Periodic maintenance request display

165 programmable parameters

Battery backed-up real time clock

Weekly operation schedule programs

Daily, weekly, monthly exerciser

Event logging with time stamp

Statistical counters

Serial RS-232 data output for telemetry on PC

Free MS-Windows remote monitoring SW

Configurable analogue inputs: 2

Configurable digital inputs: 7

Configurable relay outputs: 2

Output expansion capability

Small dimensions (155x115x48mm)

## **Datakom DKG307 Control Module**

#### Description

The DKG-307 is a comprehensive AMF unit for a single generating set operating in standby mode.

◆In AUTOMATIC position, DKG-307 monitors mains phase voltages and controls the automatic starting, stopping and load transfer of the generating set in case of a mains failure and once the generator is running, it monitors internal protections and external fault inputs. If a fault condition occurs, the unit shuts down the engine automatically and indicates the failure source with the corresponding red led lamp.

⋄The DKG-307 provides a comprehensive set of digitally adjustable timers, threshold levels, input and output configurations and operating sequences. The unauthorized access to program parameters is prevented by the program lock input.All programs may be modified via front panel pushbuttons, and do not require an external unit.

The fault conditions are considered in 2 categories as Warnings and Alarms. Measured values have separate programmable limits for warning and alarm conditions

♦ The service request indicator lamp turns on at the expiration of either engine hours or time limits.

∘It is possible to monitor the operation of the system locally or remotely with the WINDOWS based PC utility program.

The unit is designed for front panel mounting. It is fitted into the cut-out with the steel spring removed. Connections are made with 2 part plug and socket connectors.

## **Pushbutton Controls**

STOP / START AUTO, TEST, MANUAL LCD PAGE

## Input Functions display on LCD

Generator Volts Volts L1-N, L2-N, L3-N
Generator Volts Volts L1-L2, L2-L3, L3-L1

Generator Amps L1, L2, L3

Generator Frequency Hz

 Mains Volts
 Volts L1-N, L2-N, L3-N

 Mains Volts
 Volts L1-L2, L2-L3, L3-L1

Mains FrequencyHzEngine SpeedRPMPlant Battery VoltsVoltsEngine Hours RunHour

#### **Optional Input Functions**

Engine Oil pressure kPa
Fuel level %
Engine Temperature °C

## Alarm Channels

Under/over generator voltage

Over-current

Under/over generator frequency

Under/over speed

Charge fail

Emergency stop

Low oil pressure

High engine temperature

Fail to start

Low/high DC battery voltage

Reverse power

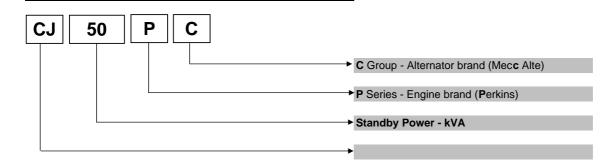
Generator phase rotation error

Generator short-circuit protection

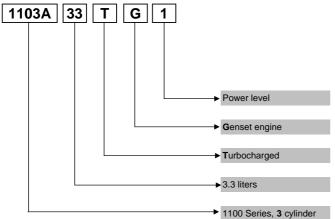
Loss of speed sensing signal

Mains out of limits

## **Model Codes and General Information**



## Perkins 1100 Series Diesel Engine



# Information

Power Ratings

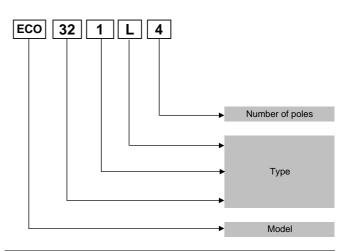
Standby power rating is for the supply of emergency power at variable load for the duration of the non-avalaibality of the mains power supply.No overload capacity is available at this rating.A standby rated engine should be sized for an avarage load factor of 80% based on published standby rating for 500 operating hours per year.Standby ratings should never be applied except in true emergency power failure conditions.

**Prime power rating** is available for unlimited hours per year with a variable load of which the average engine load factor is 80% of the published power rating, incorporation of a 10% overload for 1 hour in every 12 hours of operation which permitted

**Continuous power rating** is available for continuous full load operation.No overload is permitted.

Acc. to ISO 3046/1, BS 5514, DIN6271

## Mecc Alte Alternator



## Electric Formulas

Values	Formula		
kWe	kWm X E		
kWe	(U x I x 1.73 x pf) / 1000	kVA x pf	
kVA	(U x I x 1.73) / 1000	kWe / pf	
I (Amp)	(kWe x 1000) / (U x 1.73 x pf)	(kVA x 1000) / (U x 1.73)	
Frequency	( Rpm x N°Pole) / (2 x 60)		
Rpm	(2 x 60 x Frequency) / N°Pole		

 kWm: Mechanical Power
 I : Current (A)

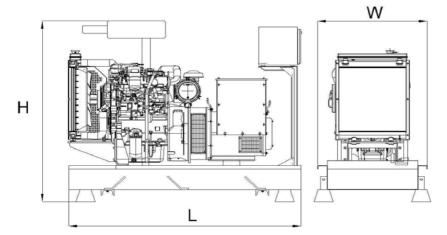
 kWe: Electrical Power
 U : Voltage (V)

 pf : Power factor
 kVA : Power

: Alternator efficiency Rpm: Revolutions per minute

## **General Dimensions**

## Standard Generator

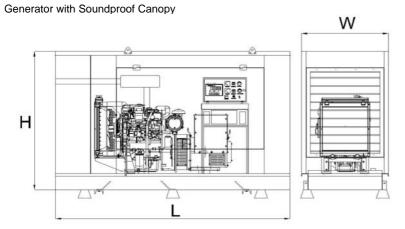


 Length, L
 1,8 m

 Heigth, H
 1,5 m

 Width, W
 0,85 m

 Weight, Total
 1000 kg



Length, L2,7 mHeigth, H1,85 mWidth, W1 mWeight, Total1400kg

## **Generator Room Layout**

