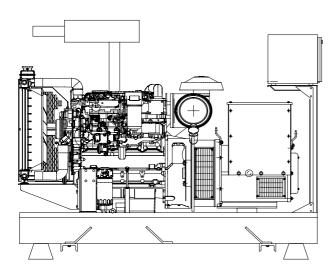


# Perkins 1104A-44TG1 diesel engine

# Mecc Alte ECO32-3L/4 alternator









# **Standard Generator Features**

- AMF, Automatic mains failure unit
- Heavy duty type, 4 cylinder, water cooled engine
- ♦ 50°C tropical type radiator
- Starter motor
- Lead acid battery
- Charging alternator
- Battery charge redressor
- Heavy duty, brushless type alternator
- ♦ Base frame with anti-vibration units
- Industrial type silencers
- ♦ Flexible exhaust compensator
- Slock water heater unit
- Control panel with digital-automatic main control module
- Fan, fan drive, charging alternator drive and all rotating parts covered
- Radiator matrix covered by metal mesh against the mechanical damages
- Fabricated and welded steel base frame
- Anti-vibration mountings
- Engine and alternator manufacturer test reports
- ♦ Factory load, performance and function tests

# **Optional Features**

- Automatic load transfer panel
- Automatic syncronization and power sharing systems
- Soundproof canopy
- Container type enclosers
- ♦ Road trailer
- ♦ Job-site trailer
- Protection circuit breaker
- Air start
- Remote type radiator
- Base fuel tank
- External type fuel tank
- Automatic fuel transfer system
- Residential silencer

Model	Standby		Prime	
woder	kVA	kW	kVA	kW
CJ70PC	73	58	66	53

## Perkins 1104A-44TG1 Engine

Standard Features

#### Compact, efficient power

\$1100 Series is the result of an intensive period of customer research that has guided the development of the range.

The new 4.4 litre cylinder block ensures bore roundness is maintained under the pressures of operation. It also ensures combustion and mechanical noise is lowered.

A new cylinder head has re-established Perkins mastery of air control.

#### Quality by Design

Product design and Class A manufacturing improvements enhance product reliability while maintaining Perkins legendary reputation for durability.

### **Cost Effective Power**

Compact size and low noise.

- Lower fuel consumption and oil use.

#### Product Support

Total worldwide service is provided through a network of 4,000 distributors and dealers.

 $\diamond\, \textsc{TIPSS}$  - The Integrated Parts and Support System enables customers to specify and order parts electronically as well as service engines with on-line guides and service tools.

## **Technical Specifications**

Manufacturer	PERKINS
Model	1104A-44TG1
Туре	4 cycle, water-cooled, diesel engine
Number of cylinders	4
Cylinder arrangement	Vertical in-line
Displacement, Liters	4.4
Bore X Stroke, mm	105 X 127
Compression Ratio	17.25:1
Combustion System	Direct injection
Aspiration	Turbocharged
Rotation	Clockwise viewed from front
Gross engine power, kWb	65.6
Fan Power, kWm	1.3
BMEP gross, bar	11.93
Combustion air flow, m <sup>3</sup> / min	4.2
Exhaust gas temp.(after turbo), °C	550
Exhaust gas flow (after turbo),m <sup>3</sup> / min	11.4
Mean piston speed, m / s	6.35

## Cooling System

Туре	Tropical, heavy duty type
Ambient temperature, °C	50
Engine+Radiator coolant cap., Liters	13

Pressure cap setting, kPa

 $\diamond Thermostatically-controlled system with belt driven circulating pump and$ 

107

pusher fan

Mounted radiator piping and guards

Model	Standby kW		Prime kW	
WOder	Gross	Net	Gross	Net
1104A-44TG1	65.6	64.3	59.6	58.4

## Lubricating System

Туре	Pressurized
Capacity, Liters	8
Lub oil pressure (min), kPa	415-470
Wet sump with filler and dipstick	

#### Fuel System

Type of injection system	Direct injection	
Fuel atomiser	Multi-hole	
Fuel injection Pump	Rotary	
Delivery/hour at 1500rev/min, Liters	120-150	
Governor type	Electronic, Woodward LCG2	
<ul> <li>Electronic governor speed control to ISO8528-G3</li> <li>Rotary type pump</li> </ul>		
Copplus fuel filter		

## Electrical System

Alternator	12 Volt, 65 Amp	
Starter motor (DC)	12 Volt	
Starter motor power	3 kW	
12 volt shut off solenoid energised to run		
Clow plug cold stort aid and heater/storter switch		

## Fuel Consumption

liters per hour	%110 Load	16.5 L
	%100 Load	14.8 L
	%75 Load	11.2 L
	%50 Load	8.0 L
grams per kWh	%110 Load	207 g/kWh
	%100 Load	208 g/kWh
	%75 Load	209 g/kWh
	%50 Load	224 g/kWh

Glow plug cold start aid and heater/starter switch

## Mecc Alte ECO 32-3L/4

Standard Features

#### Range

The ECO generators are available with a 50/60 Hz frequency, either with 2 poles ranging from 8 to 114 KVA or with 4 poles ranging from 6.5 to 3,000 KVA, with a single or double support. In order to couple them with the prime mover it is possible to choose among a wide range of flanges and couplings.

#### Mechanical Structure

The robust mechanical structure permits easy access to the connections and components during routine and extraordinary maintenance check-ups. The materials used for the manufacture of the mechanical structure are the following: FeP12 steel for the frame, C45 steel for the shaft and cast iron for the end-brackets.

The standard degree of protection is IP21 or IP23; upon the customer's request, other higher degrees of protection, such as IP45, IP54, etc., are available.

#### Insulation And Impregnation

Insulation is of class H standard. Impregnation is made with tropicalized epoxy resins by dipping and dripping, whilst for the high voltage parts by vacuum, so that the insulation level is always very good. In the highpower models, the stator windings undergo a further insulation. Special treatments for particular environmental conditions are available on request.

#### Regulation

The self-regulation is obtained through an electronic regulator. The regulator is fed by an auxiliary winding which guarantees an almost constant supply under any possible operating condition of the generator. The ECO series can be equipped with the new interchangeable U.V.R.6-F or S.R.7/2-G regulator, ensuring the same performance.

#### Voltage Accuracy

The voltage accuracy is  $\pm 1\%$  in static condition with any power factor and with speed variation between 5% and +30% with reference to the rated speed.

#### Voltage Regulation

The voltage can be regulated by the "VOLT" potentiometer of the electronic regulator. By connecting a 100K potentiometer in the proper terminals it is also possible to obtain a remote voltage regulation in a range of 5% of the rated voltage.

#### Standards

The entire series is manufactured according to and complies with the most common specifications such as CEI 2-3, IEC 34-1, EN 60034-1, VDE 0530, BS 4999-5000, CAN/CSA–C22.2 N°14-95 – N°100-95; special versions are available on request to meet specific specifications and regulations.

Model	Standby		Prime	
Widder	kVA	kW	kVA	kW
ECO 32-3L/4	77,7	62	70	56

## **Technical Specifications**

Manufacturer	Mecc Alte
Model	ECO 3-2LN/4
Туре	4-Poles, Rotating Field, Brushless
Standby power at rated voltage, kVA	77,7
Efficiency, %	90,5
Power factor	0.8
Phase	3
Frequency, Hz	50
Speed, Rpm	1500
Voltage, V	380/415
Excitation	Self excited
Stator winding	12 ends
Regulation	Simplified Regulator, seventh generation
Voltage Regulator	SR7/2
Voltage Regulation, %	± 1,5
R.F.I Suppression	EN50081-1, EN50082-1, VDE0875K
	For others standards apply to factory
Waveform Distors.at f. load LL/LN %	3,9 / 3,7
Waveform Distors.at no load LL/LN %	3,3 / 3,1
Rotor	with damping cage
Overspeed, Rpm	2250
Short circuit current	>300%
TIF Telephone Interference	THF < 2%
Insultion class	н
Stator Winding Resistance (20°C), $\Omega$	0,035
Rotor Winding Resistance (20°C), $\Omega$	3,171
DE bearing	6312-2RS
NDE bearing	6309-2RS
Protection class	IP 21 (other protection on request)

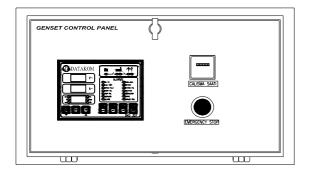
#### **Optional Equipment**

Anti Condensation Heaters
 Air Filters
 Temperature Indication RTD's
 Winding Protection Thermistors

SR7/2 AVR Simplified Regulator, seventh generation

#### **Control Panel**

Standard Equipments



Datakom DKG307 digital automatic control module Hourmeter

Emergency stop button

## **Datakom DKG307 Control Module** Description

The DKG-307 is a comprehensive AMF unit for a single generating set operating in standby mode.

In AUTOMATIC position, DKG-307 monitors mains phase voltages and controls the automatic starting, stopping and load transfer of the generating set in case of a mains failure and once the generator is running, it monitors internal protections and external fault inputs. If a fault condition occurs, the unit shuts down the engine automatically and indicates the failure source with the corresponding red led lamp.

The DKG-307 provides a comprehensive set of digitally adjustable timers, threshold levels, input and output configurations and operating sequences. The unauthorized access to program parameters is prevented by the program lock input.All programs may be modified via front panel pushbuttons, and do not require an external unit.

\*The fault conditions are considered in 2 categories as Warnings and Alarms. Measured values have separate programmable limits for warning and alarm conditions

\*The service request indicator lamp turns on at the expiration of either engine hours or time limits.

\*It is possible to monitor the operation of the system locally or remotely with the WINDOWS based PC utility program.

\*The unit is designed for front panel mounting. It is fitted into the cut-out with the steel spring removed. Connections are made with 2 part plug and socket connectors.

#### **Pushbutton Controls**

STOP / START AUTO, TEST, MANUAL LCD PAGE

## Features

Automatic mains failure with genset control and protection Remote Start operation capability Analogue temperature and oil pressure inputs Genset KW and Power Factor measurement Engine hours run counter Periodic maintenance request display 165 programmable parameters Battery backed-up real time clock Weekly operation schedule programs Daily, weekly, monthly exerciser Event logging with time stamp Statistical counters Serial RS-232 data output for telemetry on PC Free MS-Windows remote monitoring SW Configurable analogue inputs: 2 Configurable digital inputs: 7 Configurable relay outputs: 2 Output expansion capability Small dimensions (155x115x48mm)

## Input Functions display on LCD

Generator Volts	Volts L1-N, L2-N, L3-N	
Generator Volts	Volts L1-L2, L2-L3, L3-L1	
Generator Amps	Amps L1, L2, L3	
Generator Frequency	Hz	
Mains Volts	Volts L1-N, L2-N, L3-N	
Mains Volts	Volts L1-L2, L2-L3, L3-L1	
Mains Frequency	Hz	
Engine Speed	RPM	
Plant Battery Volts	Volts	
Engine Hours Run	Hour	
Generator total power	kVA L1, L2, L3,total	
Generator total power	kW L1, L2, L3,total	
Generator power factor	Cos	


#### **Optional Input Functions**

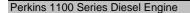
Engine Oil pressure	kPa
Fuel level	%
Engine Temperature	°C

#### Alarm Channels

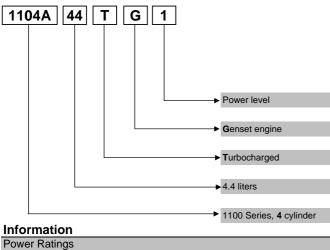
Under/over generator voltage Over-current Under/over generator frequency Under/over speed Charge fail Emergency stop Low oil pressure High engine temperature Fail to start Low/high DC battery voltage Reverse power Generator phase rotation error Generator short-circuit protection Loss of speed sensing signal Mains out of limits

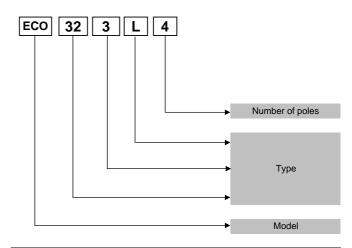
## **Model Codes and General Information**





Mecc Alte Alternator





Standby power rating is for the supply of emergency power at variable load for the duration of the non-avalaibality of the mains power supply.No overload capacity is available at this rating.A standby rated engine should be sized for an avarage load factor of 80% based on published standby rating for 500 operating hours per year. Standby ratings should never be applied except in true emergency power failure conditions.

Prime power rating is available for unlimited hours per year with a variable load of which the average engine load factor is 80% of the published power rating, incorporation of a 10% overload for 1 hour in every 12 hours of operation which permitted

Continuous power rating is available for continuous full load operation.No overload is permitted.

Acc. to ISO 3046/1, BS 5514, DIN6271

## **Electric Formulas**

Values	Formula	
kWe	kWm X E	
kWe	(U x I x 1.73 x pf) / 1000	kVA x pf
kVA	(U x I x 1.73) / 1000	kWe / pf
I (Amp)	(kWe x 1000) / (U x 1.73 x pf)	(kVA x 1000) / (U x 1.73)
Frequency	( Rpm x N°Pole) / (2 x 60)	
Rpm	(2 x 60 x Frequency) / N°Pole	

kWm: Mechanical Power

kWe : Electrical Power

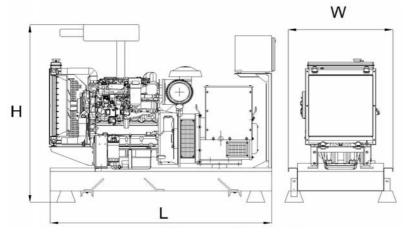
pf : Power factor

: Alternator efficiency Е

I : Current (A) U : Voltage (V) kVA : Power Rpm: Revolutions per minute

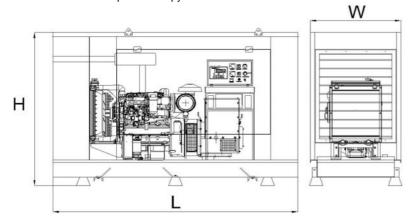
# **General Dimensions**

## Standard Generator



Length, L	2 m
Heigth, H	1,55 m
Width, W	0,85 m
Weight, Total	1100 kg

Generator with Soundproof Canopy



Length, L	2,7 m
Heigth, H	1,85 m
Width, W	1 m
Weight, Total	1550 kg

Generator Room Layout

